

PARKING RATE RECOMMENDATIONS

Terence Hsiao Co-Chair CSTF Tony Guerrero Co-Chair CSTF









COMMUTER SERVICES TASK FORCE

EST. 2010

Cascadia Members

Steve Yramategui (Faculty)

Darla Hart (Classified Staff)

Glenn Colby (Exempt Staff)

Atlas Turner (Student)

Cassie Rodolph (Student)

Terence Hsiao (Co-Chair)

UW Bothell Members

Bill Erdly (Faculty)

Shugla Kakar (Student)

Cham Kao (Exempt Staff)

Kelly Snyder (Exempt Staff)

Nicole Sanderson (Classified Staff)

Tony Guerrero (Co-Chair)

Commuter Services Support

Christian Adams (Finance)

Alessandra Bulzomi (Finance)

Daniele Raymond (Parking Supv)

Chelsea Elmer (Program Asst.)

Meetings

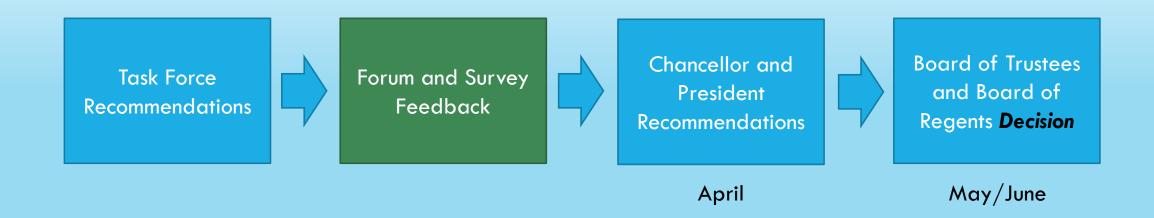
6 meetings during Fall and Winter

Provide broad representation reviewing parking and transportation policies that affect the campus community.

THE DECISION-MAKING PROCESS









5 YEARS WITHOUT A RATE INCREASE





COMMUTER SERVICES FACTS

The State of Washington expects parking expenses, including parking facilities, to be paid by user fees. We need to collect more fees to fund more parking.

Garage parking costs \$35,000 to \$41,000 per space to build.

Last year, one garage parking space cost \$190 to operate and maintain.

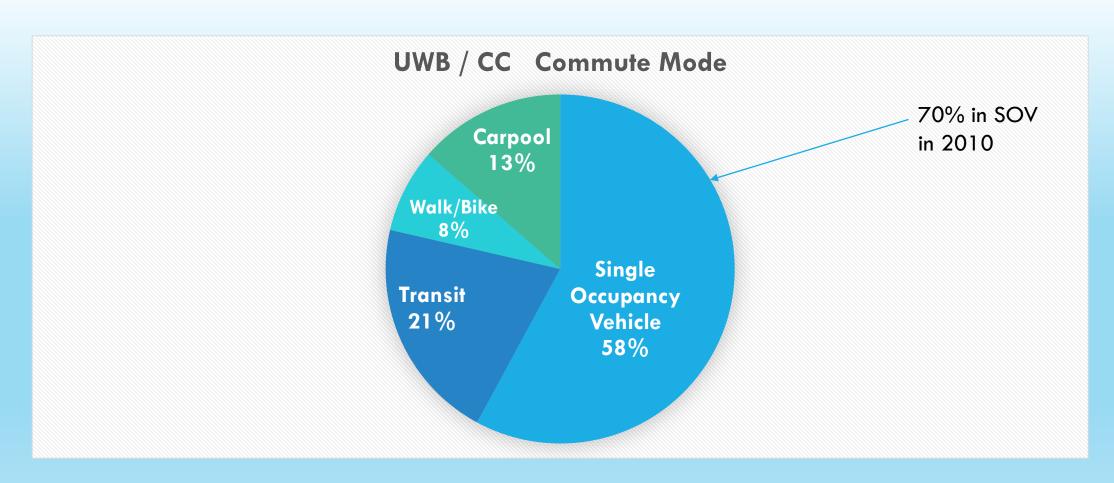
The UPASS/ORCA are subsidized to encourage use of alternative transportation. The subsidy is approximately \$500,000 a year and is also funded by parking fee revenues.

Transit agency budget cuts have reduced the amount of buses through our campus by 38% since 2014.





FALL 2016 COMMUTING SURVEY



COMMUNITY TRANSIT RECOGNITION





2016 Innovation and Revitalization Champion Award

In recognition of outstanding contributions to

Commute Trip Reduction in Snohomish County

March 30, 2017

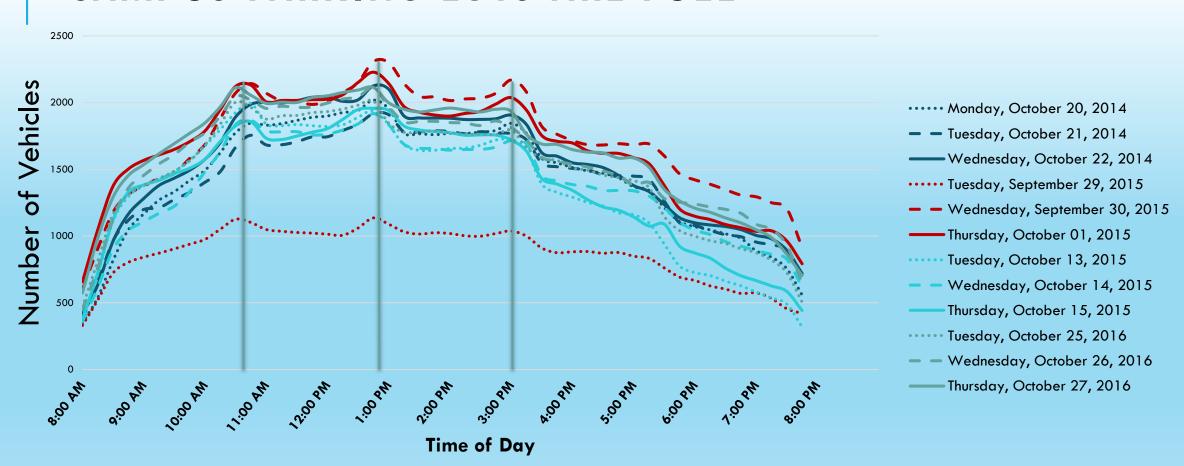
One of five recognized out of 69 companies







CAMPUS PARKING LOTS ARE FULL







CSTF CONSIDERED THE FOLLOWING OPTIONS

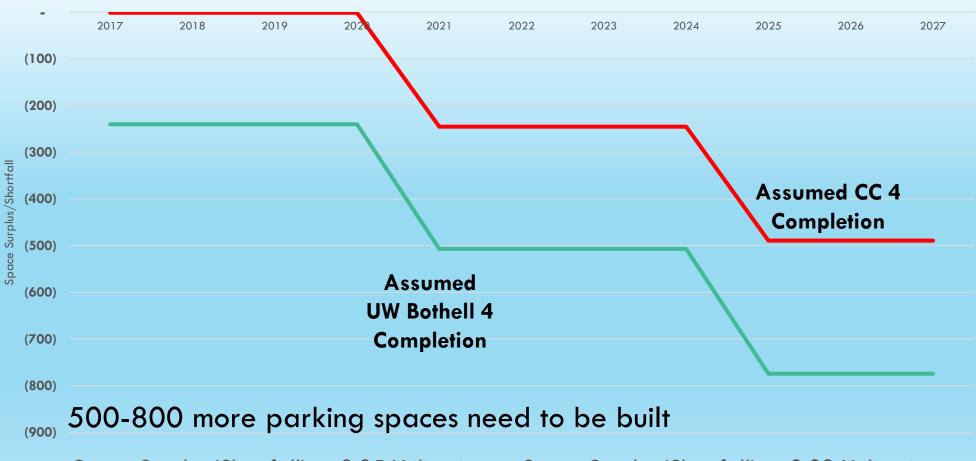
•Prioritize **Convenience** — Provide ideal parking access, 85% utilization goal

•Prioritize Affordability— Hold rate increases, to the absolute minimum, accept status quo frustration, 93% utilization

•Balance Priorities — Stay above water, improve parking access, restrain parking rate increases, 87% utilization goal

PARKING NEEDED



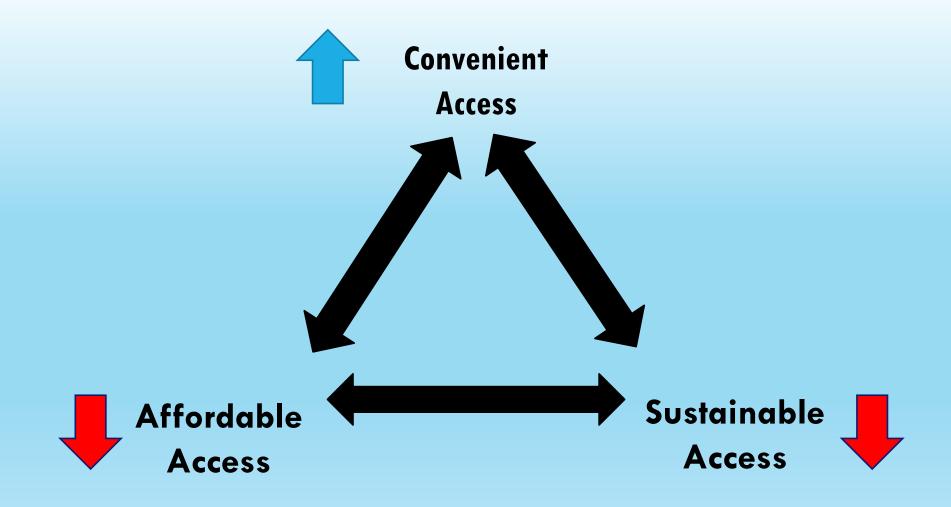


—Space Surplus (Shortfall) at 0.85 Utilization —Space Surplus (Shortfall) at 0.93 Utilization





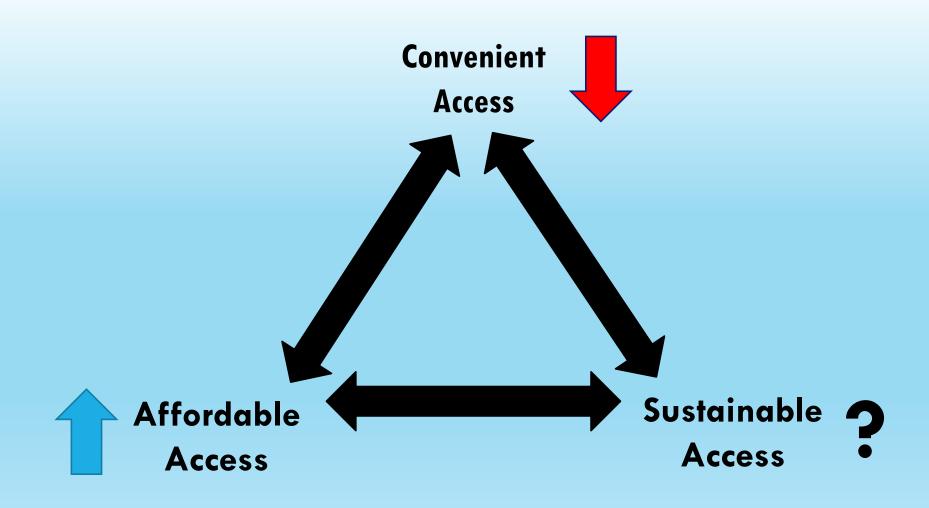
Our Fundamental Challenge 1 of 3







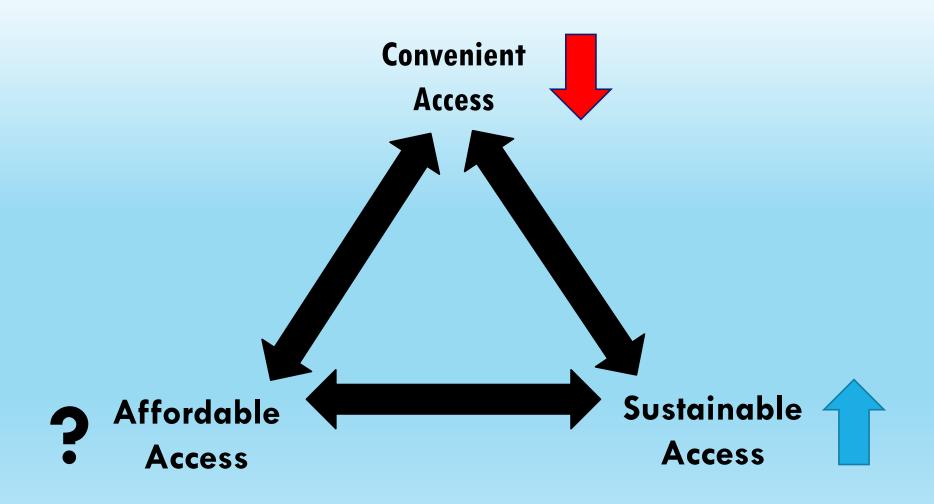




Our Fundamental Challenge 3 of 3









CSTF RECOMMENDATIONS

- •Gradually increase parking rates over the next 3 years to fund the parking structure
- Beginning this fall, alleviate the current parking crunch by offering off-campus parking and a regular shuttle service
- Continue to subsidize the UPASS/ORCA Pass
- Promote awareness of alternative transportation options
- Lobby local transit agencies to increase the number and frequency of buses serving the campus
- Build a new parking structure to accommodate enrollment associated with UW Bothell 4 and CC4





RECOMMENDED PERMIT RATE CHANGES 1 OF 2







RECOMMENDED PERMIT RATE CHANGES 2 OF 2







RATE CHANGE RECOMMENDATION

Permit Cost	Preliminary			
	Rate Recommendation			
Permit Type	Current	17-18	18-19	19-20
Daily Pass	6	7	8	9
Quarterly Pass - 7 day	160	180	194	213
Quarterly Pass - 3 day	121	136	147	161
Quarterly Pass - 2 day	91	102	110	121
UPASS	91	102	110	121
Motorcycle	61	69	74	81
Carpool	160	180	194	213

Rate Change Amount				
17-18	18-19	19-20		
1.00	1.00	1.00		
20.00	14.00	19.00		
15.00	11.00	14.00		
11.00	8.00	11.00		
11.00	8.00	11.00		
8.00	5.00	7.00		
20.00	14.00	19.00		

Rate Change Percentage			
17-18	18-19	19-20	
17%	14%	13%	
13%	8%	10%	
12%	8%	10%	
12%	8%	10%	
12%	8%	10%	
13%	7%	9%	
13%	8%	10%	

Daily Cost				
	Effective Daily Rate			
Permit Type	Current	17-18	18-19	19-20
Daily Pass	6.00	7.00	8.00	9.00
Quarterly Pass - 7 day	2.91	3.27	3.53	3.87
Quarterly Pass - 3 day	3.67	4.12	4.45	4.88
Quarterly Pass - 2 day	4.14	4.64	5.00	5.50
UPASS	1.18	1.32	1.43	1.57
Motorcycle	1.11	1.25	1.35	1.47
Carpool	2.91	3.27	3.53	3.87

Effective				
Daily Rat	Daily Rate Change Amount			
17-18	18-19	19-20		
1.00	1.00	1.00		
0.36	0.25	0.35		
0.45	0.33	0.42		
0.50	0.36	0.50		
0.14	0.10	0.14		
0.15	0.09	0.13		
0.36	0.25	0.35		

Rate Change Percentage				
17-18	18-19	19-20		
17%	14%	13%		
13%	8%	10%		
12%	8%	10%		
12%	8%	10%		
12%	8%	10%		
13%	7%	9%		
13%	8%	10%		

The public is the only critic whose opinion is worth anything at all. — Mark Twain

